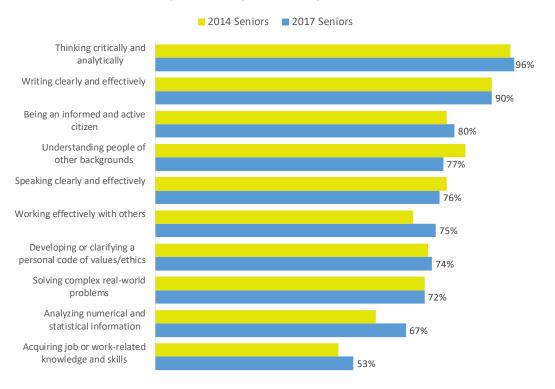
## **MACALESTER SENIORS REFLECT ON** Growth, Challenges, and Satisfaction

**SPRING 2017 NSSE SURVEY** 



GROWTH: How much did your experiences at Mac contribute to your knowledge, skills, and personal development in...

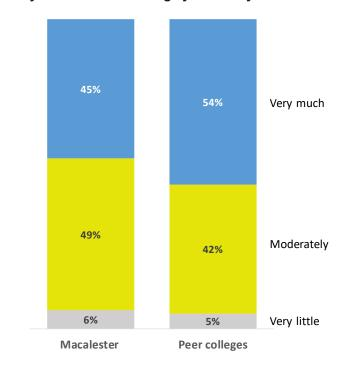
percent "very much" or "quite a bit"



## PREPARATION: Average hours per week spent studying

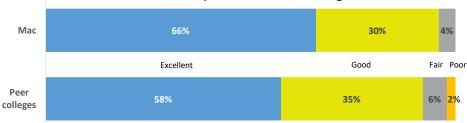
Mac: 19.9 hours Peer colleges: 18.5 hours

## CHALLENGES: During the current year, to what extent did your courses challenge you to do your best work?



## SATISFACTION: How would you evaluate your educational experience at this college?

Peer



Seventeen of our 40 peer colleges participated in this survey. Response rates: Mac = 43%; Average of Peers = 38%